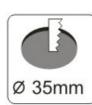
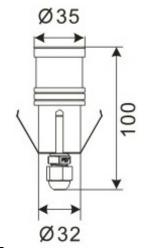
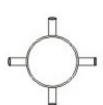
LED Recessed Lighting – LR-R00106









Model No.	LR-R00106
LED Type	CREE XP
LED Q'TY.	1
Beam Angle	_
Minimum luminous flux(lm)	90
Voltage	120-240V
LED Watt	1W
Environmental Temperature	- 20°C~60°C
Environmental Humidity	0%-95%
Safety Class	II
Safety Type	IP68
Material	Aluminium
Driver	Included

For more information www.ledrays.com